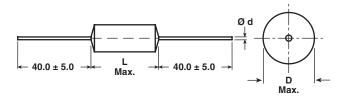


## Vishay Roederstein

# **Metallized Polypropylene Film Capacitor** Related Document: IEC 60384-16

Dimensions in millimeters



D	Ød
≤ 7.0	0.7
< 16.0	0.8
≥ 16.0	1.0

#### MAIN APPLICATIONS

High voltage, high current and high pulse operations, deflection circuits in TV sets (S-correction and fly-back tuning). Protection circuits in SMPS's. Snubber and electronic ballast circuits. Input and output filtering in SPS designs, storage, timing and integrating circuits.

#### **MARKING**

Manufacturer's logo/type/C-value/rated voltage/tolerance/ date of manufacture

#### DIELECTRIC

Polypropylene film

#### **ELECTRODES**

Vacuum deposited aluminum

#### COATING

Metal-foil-wrapped, insulated, epoxy resin sealed, flame retardant

#### CONSTRUCTION

Extended double-sided metallized polyester film, internal series connection (630 to 2000 VDC), double-sided metallized polyester carrier film, (refer to general information)

#### **LEADS**

Tinned wire

#### **IEC TEST CLASSIFICATION**

55/100/56, according to IEC 60068

#### **OPERATING TEMPERATURE RANGE**

- 55 °C to + 100 °C

# **CAPACITANCE RANGE** 1000 pF to 4.7 μF

#### **FEATURES**

Product is completely lead (Pb)-free. Product is RoHS compliant.

#### CAPACITANCE TOLERANCES

 $\pm 20 \% (M), \pm 10 \% (K), \pm 5 \% (J)$ 



# RoHS

COMPLIANT

#### RATED VOLTAGES (UR):

160 VDC, 250 VDC, 400 VDC, 630 VDC, 1000 VDC, 1600 VDC, 2000 VDC

## PERMISSIBLE AC VOLTAGES (RMS) UP TO 60Hz 100 VAC, 160 VAC, 220 VAC, 400 VAC, 600 VAC, 650 VAC,

### TEST VOLTAGE (ELECTRODE/ELECTRODE)

1.6 x U<sub>R</sub> for 2 s

## **INSULATION RESISTANCE**

Measured at 100 VDC after one minute

For C  $\leq$  0.33  $\mu$ F:

100000 M $\Omega$  minimum value (150000 M $\Omega$  typical value)

#### TIME CONSTANT

Measured at 100 VDC after one minute

For C > 0.33  $\mu$ F:

30000 s minimum value (50000 s typical value)

#### **TEMPERATURE COEFFICIENT**

- 250 x 10<sup>-6</sup>/°C (typical value)

#### CAPACITANCE DRIFT

Up to + 40 °C, ± 0.5 % for a period of two years

#### DERATING FOR DC AND AC.CATEGORY VOLTAGE UC

At + 85 °C:  $U_C = 1.0 U_R$ At + 100 °C:  $U_C = 0.7 U_R$ 

#### **SELF INDUCTANCE**

~ 12 nH measured with 6mm long leads

## **PULL TEST ON LEADS**

≥ 20 N in direction of leads according to IEC 60068-2-21

#### **BEND TEST ON LEADS**

2 bends through 90 °C with half of the force used in pull test

#### RELIABILITY

Operational life > 300000 h Failure rate < 10 FIT (40 °C and 0.5 x U<sub>R</sub>)

For further details, please refer to the general information available at www.vishay.com/?26033.

## **MAXIMUM PULSE RISE TIME**

CAPACITOR	Maximum Pulse Rise Time d <sub>v</sub> /d <sub>t</sub> [V/μs]								
LENGTH (MM)	160 VDC 250 VDC 400 VDC 630 VDC 1000 VDC 1600 VDC								
17	900	1140	1840	_		_	_		
22	450	560	910	3430		_	_		
29	260	320	520	2120	2800	3800	6200		
34	202	240	400	1524	2000	2680	4200		
44	140	170	280	980	1280	1690	2600		

If the maximum pulse voltage is less than the rated voltage higher d<sub>v</sub>/d<sub>t</sub> values can be permitted.

# Vishay Roederstein

# Metallized Polypropylene Film Capacitor Related Document: IEC 60384-16



## DISSIPATION FACTOR TAN $\delta$

MEASURED AT	C ≤ 0.1 µF	0.1μF < C ≤ 1.0 μF	C > 1.0 µF		
1 kHz	0.3 x 10 <sup>-3</sup>	0.3 x 10 <sup>-3</sup>	0.3 x 10 <sup>-3</sup>		
10 kHz	0.4 x 10 <sup>-3</sup>	0.4 x 10 <sup>-3</sup>	-		
100 kHz	1.5 x 10 <sup>-3</sup>	-	-		
	Maximum values				

CAPACITANCE	CAPACITANCE CODE	COD	TAGE DE 16 /100 VAC	COD	TAGE DE 25 /160 VAC	VOLTAGE CODE 40 400 VDC/220 VAC		VOLTAGE CODE 63 630 VDC/250 VAC	
		D	L	D	L	D	L	D	L
1000 pF	- 210	-	-	-	-	-	-	-	-
1500 pF	- 215	-	-	-	-	-	-	-	-
2200 pF	- 222	-	-	-	-	-	-	-	-
3300 pF	- 233	-	-	-	-	-	-	-	-
4700 pF	- 247	-	-	-	-	-	-	-	-
6800 pF	- 268	-	-	-	-	-	-	-	-
0.01 μF	- 310	-	-	-	-	6.0	17.0	7.0	22.0
0.015 μF	- 315	-	-	-	-	6.5	17.0	8.0	22.0
0.022 μF	- 322	-	-	6.0	17.0	7.5	17.0	9.5	22.0
0.033 μF	- 333	6.0	17.0	7.0	17.0	7.0	22.0	9.0	29.0
0.047 μF	- 347	6.5	17.0	8.0	17.0	8.0	22.0	10.5	29.0
0.068 μF	- 368	7.5	17.0	7.0	22.0	9.0	22.0	12.5	29.0
0.1 μF	- 410	7.0	22.0	8.0	22.0	11.0	22.0	12.5	34.0
0.15 μF	- 415	8.0	22.0	9.5	22.0	10.0	29.0	15.0	34.0
0.22 μF	- 422	9.5	22.0	9.0	29.0	12.0	29.0	14.5	44.0
0.33 μF	- 433	9.0	29.0	10.5	29.0	13.5	29.0	17.5	44.0
0.47 μF	- 447	10.0	29.0	12.0	29.0	15.0	34.0	21.0	44.0
0.68 μF	- 468	12.0	29.0	13.0	34.0	17.5	34.0	25.0	44.0
1.0 μF	- 510	12.5	34.0	15.5	34.0	17.5	44.0	-	-
1.5 μF	- 515	15.5	34.0	15.5	44.0	21.5	44.0	-	-
2.2 μF	- 522	15.5	44.0	18.5	44.0	26.0	44.0	-	-
3.3 μF	- 533	18.5	44.0	22.5	44.0	-	-	-	-
4.7 μF	- 547	22.0	44.0		-	-	-	-	-

Further C-values on request.

pcm = L + 3.5.

## **RECOMMENDED PACKAGING**

LETTER CODE	TYPE OF PACKAGING	REEL DIAMETER (mm)	ORDERING CODE EXAMPLES	
G	AMMO	-	MKP 1845-310-135-G	X
R	REEL	350	MKP 1845-310-135-R	X
-	BULK for L > 31.5 mm	-	MKP 1845-410-135	X



# Metallized Polypropylene Film Capacitor Related Document: IEC 60384-16

Vishay Roederstein

CAPACITANCE	CAPACITANCE CODE	VOLTAGE VOLTAGE   CODE 10 CODE 1   1000 VDC/600VAC 1600 VDC/65		E 13	COD	OLTAGE CODE 20 VDC/700 VAC	
		D	L	D	L	D	L
1000 pF	- 210	-	-	-	-	6.5	29.0
1500 pF	- 215	-	-	-	-	6.5	29.0
2200 pF	- 222	-	-	-	-	6.5	29.0
3300 pF	- 233	-	-	-	-	7.0	29.0
4700 pF	- 247	-	-	-	-	8.0	29.0
6800 pF	- 268	-	-	-	-	9.5	29.0
0.01 μF	- 310	6.5	29.0	8.0	29.0	11.0	29.0
0.015 μF	- 315	8.0	29.0	9.5	29.0	11.5	34.0
0.022 μF	- 322	9.0	29.0	11.0	29.0	13.0	34.0
0.033 μF	- 333	11.0	29.0	11.5	34.0	16.0	34.0
0.047 μF	- 347	11.0	34.0	13.5	34.0	15.0	44.0
0.068 μF	- 368	13.0	34.0	16.0	34.0	18.0	44.0
0.1 μF	- 410	15.5	34.0	15.0	44.0	21.0	44.0
0.15 μF	- 415	15.0	44.0	18.5	44.0	-	-
0.22 μF	- 422	18.0	44.0	22.0	44.0	-	-
0.33 μF	- 433	-	-	-	-	-	-
0.47 μF	- 447	-	-	-	-	-	-
0.68 μF	- 468	-	-	-	-	-	-
1.0 μF	- 510	-	-	-	-	-	-
1.5 μF	- 515	-	-	-	-	-	-
2.2 μF	- 522	-	-	-	-	-	-
3.3 μF	- 533	-	-	-	-	-	-
4.7 μF	- 547	-	-	-	-	-	-

Further C-values on request.

pcm = L + 3.5.

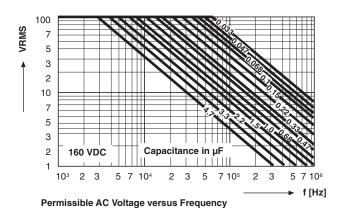
## RECOMMENDED PACKAGING

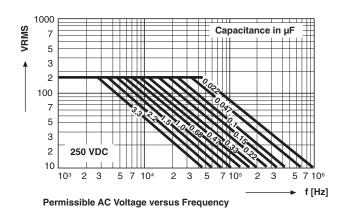
LETTER CODE	TYPE OF PACKAGING	REEL DIAMETER (mm)	ORDERING CODE EXAMPLES	
G	AMMO	=	MKP 1845-310-135-G	X
R	REEL	350	MKP 1845-310-135-R	X
-	BULK for L > 31.5 mm	-	MKP 1845-410-135	Х

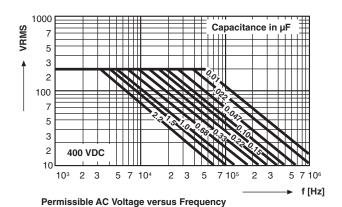
# Vishay Roederstein

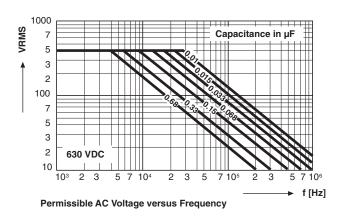
## Metallized Polypropylene Film Capacitor Related Document: IEC 60384-16

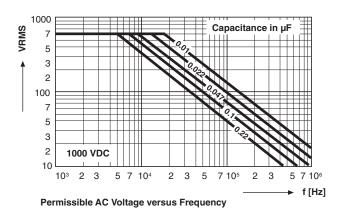


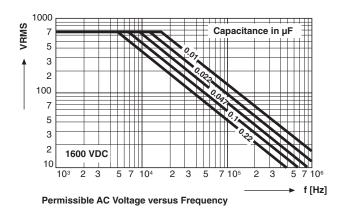










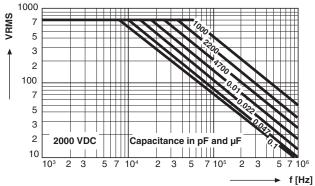




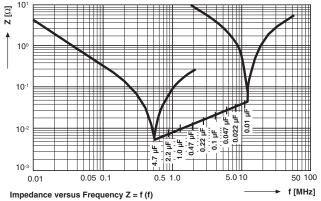


## Metallized Polypropylene Film Capacitor Related Document: IEC 60384-16

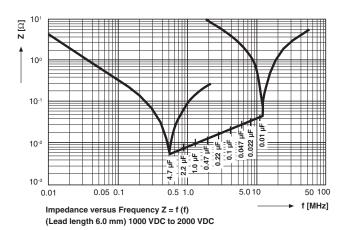
Vishay Roederstein



Permissible AC Voltage versus Frequency



(Lead length 6.0 mm) 160 VDC to 630 VDC





# **Legal Disclaimer Notice**

Vishay

## **Disclaimer**

ALL PRODUCT, PRODUCT SPECIFICATIONS AND DATA ARE SUBJECT TO CHANGE WITHOUT NOTICE TO IMPROVE RELIABILITY, FUNCTION OR DESIGN OR OTHERWISE.

Vishay Intertechnology, Inc., its affiliates, agents, and employees, and all persons acting on its or their behalf (collectively, "Vishay"), disclaim any and all liability for any errors, inaccuracies or incompleteness contained in any datasheet or in any other disclosure relating to any product.

Vishay makes no warranty, representation or guarantee regarding the suitability of the products for any particular purpose or the continuing production of any product. To the maximum extent permitted by applicable law, Vishay disclaims (i) any and all liability arising out of the application or use of any product, (ii) any and all liability, including without limitation special, consequential or incidental damages, and (iii) any and all implied warranties, including warranties of fitness for particular purpose, non-infringement and merchantability.

Statements regarding the suitability of products for certain types of applications are based on Vishay's knowledge of typical requirements that are often placed on Vishay products in generic applications. Such statements are not binding statements about the suitability of products for a particular application. It is the customer's responsibility to validate that a particular product with the properties described in the product specification is suitable for use in a particular application. Parameters provided in datasheets and/or specifications may vary in different applications and performance may vary over time. All operating parameters, including typical parameters, must be validated for each customer application by the customer's technical experts. Product specifications do not expand or otherwise modify Vishay's terms and conditions of purchase, including but not limited to the warranty expressed therein.

Except as expressly indicated in writing, Vishay products are not designed for use in medical, life-saving, or life-sustaining applications or for any other application in which the failure of the Vishay product could result in personal injury or death. Customers using or selling Vishay products not expressly indicated for use in such applications do so at their own risk and agree to fully indemnify and hold Vishay and its distributors harmless from and against any and all claims, liabilities, expenses and damages arising or resulting in connection with such use or sale, including attorneys fees, even if such claim alleges that Vishay or its distributor was negligent regarding the design or manufacture of the part. Please contact authorized Vishay personnel to obtain written terms and conditions regarding products designed for such applications.

No license, express or implied, by estoppel or otherwise, to any intellectual property rights is granted by this document or by any conduct of Vishay. Product names and markings noted herein may be trademarks of their respective owners.

# **Material Category Policy**

Vishay Intertechnology, Inc. hereby certifies that all its products that are identified as RoHS-Compliant fulfill the definitions and restrictions defined under Directive 2011/65/EU of The European Parliament and of the Council of June 8, 2011 on the restriction of the use of certain hazardous substances in electrical and electronic equipment (EEE) - recast, unless otherwise specified as non-compliant.

Please note that some Vishay documentation may still make reference to RoHS Directive 2002/95/EC. We confirm that all the products identified as being compliant to Directive 2002/95/EC conform to Directive 2011/65/EU.